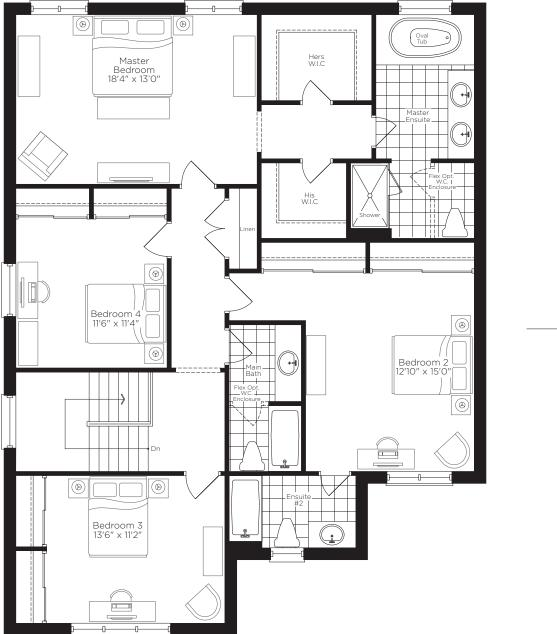


kingmeadow

Elevation A 3022 sq.ft.

Elevation B 3022 sq.ft.

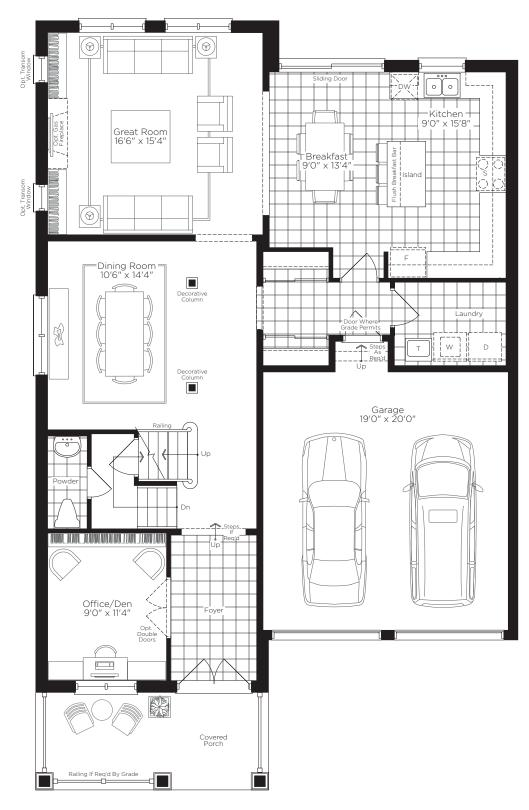
Elevation D 3022 sq.ft.

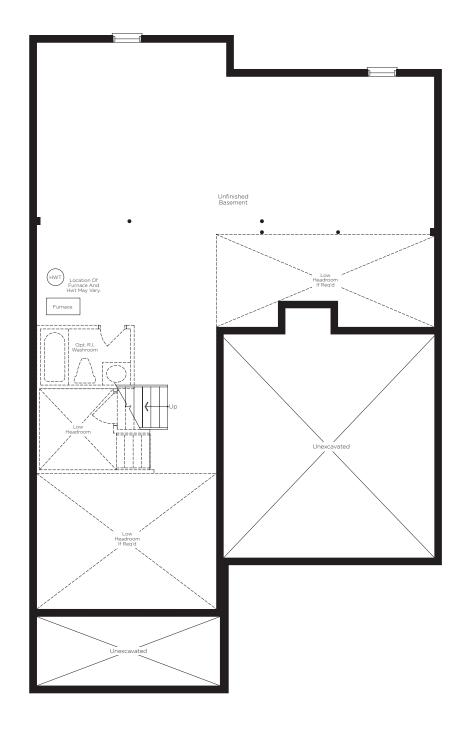




Partial Second Floor Elev. B

Second Floor Elev. A & D





Ground Floor Elev. A, B & D

Basement Floor Elev. A, B & D

43-03

All plans, dimensions and specifications are subject to change without notice. Actual usable floor space may vary from the stated floor area. Column locations, window locations and sizes may vary and are subject to change without notice. Furniture not included. Renderings are artist's concept only. E. & O. E.