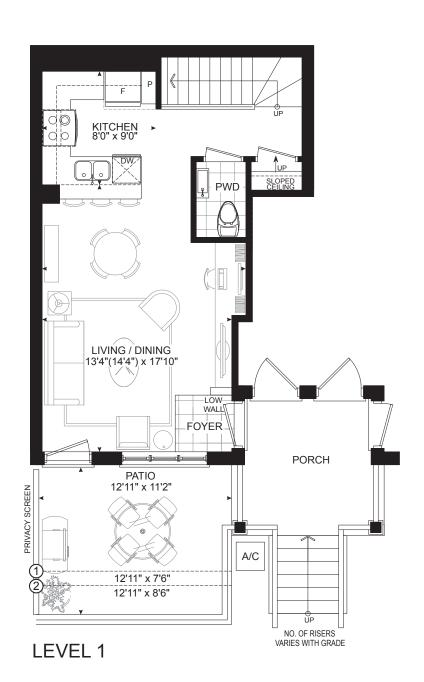
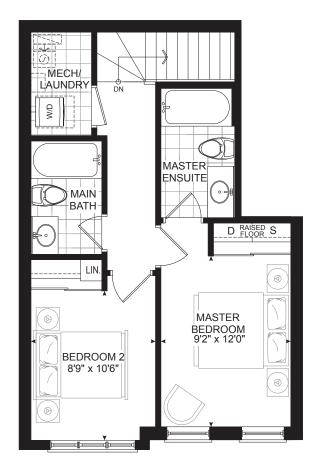
Catalina

2 Storey Lower - 2 Bedroom, 2.5 Bath

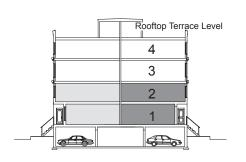
981 sq. ft.

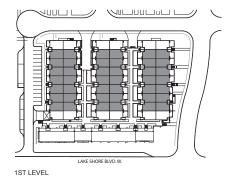


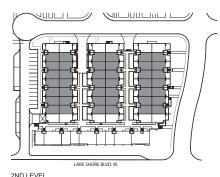




LEVEL 2







① Patio condition for units 14-21, 14-24, 14-25, 12-1, 12-4, 12-5, 12-8, 12-9, 12-12, 12-13, 12-16

② Patio condition for units 12-31, 12-32, 13-4, 13-5